

## இந்திய அரசு

இந்திய வானிலை ஆய்வு துறை மண்டல வானிலை ஆய்வு மையம் 6, கல்லூரி சாலை, சென்னை–600006

தொலைபேசி : 044- 28271951



#### **GOVERNMENT OF INDIA**

INDIA METEOROLOGICAL DEPARTMENT Regional Meteorological Centre No. 6, College Road, Chennai-600006 Phone: 044-28271951

DATE: Thursday, April 11, 2024 (22 Chaitra 1946)

Time of issue: 1300 Hrs IST

#### DAILY WEATHER REPORT FOR TAMILNADU, PUDUCHERRY & KARAIKAL AREA

Summary of observations over Tamil Nadu and Puducherry recorded at 0830 hrs IST:

Dry weather prevailed over Tamilnadu, Puducherry and Karaikal area.

#### **CHIEF AMOUNT OF RAINFALL IN CENTIMETERS: Nil**

#### **DESCRIPTION OF TEMPERATURE:**

During the 24-hr ending 08:30 IST of today (11.04.2024), the maximum temperatures over Tamilnadu were generally above normal to appreciably above normal by 2-4°C over a few pockets in the plains of the north interior and south Tamilnadu. They were normal to above normal (1-3°C above normal) over the coastal areas of Tamilnadu and near normal over Puducherry & Karaikal areas.

Highest maximum temperature was recorded at Tirupattur: 41.8°C (+4.7°C) followed by Salem: 40.1°C (+2.3°C). Plains of the rest of interior Tamilnadu recorded 37-40°C.

The **coastal areas** of Tamilnadu recorded **33°C to 37°C** and the **hilly areas**, **21°C to 31°C** (appreciably above normal maximum temperatures at isolated pockets).

Chennai recorded normal maximum temperature (MBK: 35.5°C and NBK: 34.4°C).

**MAXIMUM TEMPERATURE (24 HOURS CHANGE):** 

| Markedly rise (4.1° C or more)                |                              |
|-----------------------------------------------|------------------------------|
| <b>Appreciably rise</b> (2.1° C to 4.0° C)    |                              |
| <b>Appreciable fall</b> (-2.1 ° C to -4.0° C) |                              |
| Markedly fall (-4.1° C or less)               |                              |
| <b>No large change</b> (-2.1° C to 2.0° C)    | Over the entire subdivision. |

#### **MAXIMUM TEMPERATURE (DEPARTURE):**

| Markedly above normal                        |                                                                                                                         |
|----------------------------------------------|-------------------------------------------------------------------------------------------------------------------------|
| (5.1 °C or more)                             |                                                                                                                         |
| <b>Appreciably above Normal</b> (3.1-5.0 °C) | Over Thanjavur, Thirupattur and Nilgiris districts.                                                                     |
| ·                                            | Over Dharmapuri, Erode, Kanyakumari, Karur,<br>Madurai, Tirunelveli, Salem, Ramanathapuram and<br>Coimbatore districts. |
| <b>Below normal</b> (-1.6 ° to -3.0 ° C)     |                                                                                                                         |
| Appreciably below normal (-3.1 to -5.0°C)    |                                                                                                                         |
| Markedly below normal (-5.1 or less)         |                                                                                                                         |
| <b>Normal</b> (-1.5° C to 1.5° C)            | Over the rest of the subdivision.                                                                                       |

Namakkal recorded the lowest minimum temperature of 19.0°C in the plains of the region.

### MINIMUM TEMPERATURE (24 HOURS CHANGE):

| Markedly rise (4.1° c or more)      |                                   |
|-------------------------------------|-----------------------------------|
| Appreciable rise (2.1 ° C to 4.0°)  |                                   |
| Appreciable fall (-2.1° C to -4.0°) | Over Cuddalore district.          |
| Markedly fall (-4.1° C or less)     |                                   |
| No large change (-2.0° C to 2.0° C) | Over the rest of the subdivision. |

#### MINIMUM TEMPERATURE (DEPARTURE):

| Markedly above normal                               |                                             |
|-----------------------------------------------------|---------------------------------------------|
| (5.0 ° C or more)                                   |                                             |
| <b>Appreciably above Normal</b> (3.1° C to 5.0 ° C) |                                             |
| <b>Above Normal (</b> 1.6 °C to 3.0 °C <b>)</b>     | Over Kanyakumari and Tirunelveli districts. |
| <b>Below normal (</b> -1.6 ° to -3.0 ° C)           | Over Erode and Karur districts.             |
| Appreciably below normal (- 3.1° C to -5.0°C)       |                                             |
| Markedly below normal<br>(- 5.0° C or less)         |                                             |
| <b>Normal (-</b> 1.5° C to 1.5° C)                  | Over the rest of the subdivision.           |

### **Synoptic Meteorological feature:**

Yesterday's trough/wind discontinuity from cyclonic circulation over southeast Rajasthan to northern parts of Coastal Karnataka now runs from cyclonic circulation over southwest Rajasthan and neighbourhood to Coastal Karnataka across Gujarat & Konkan at 0.9 km above mean sea level.

### FORECAST & WARNINGS FOR TAMILNADU AND PUDUCHERRY FOR NEXT SEVEN DAYS

|                    | Light to moderate rain at a few places with thunderstorm and lightning at      |  |  |  |  |  |
|--------------------|--------------------------------------------------------------------------------|--|--|--|--|--|
| Day 1 (11.04.2024) | one or two places is likely to occur over South Tamilnadu.                     |  |  |  |  |  |
|                    | Light to Moderate rain with thunderstorm and lightning is likely to occur at   |  |  |  |  |  |
|                    | one or two places over North Tamilnadu, Puducherry & Karaikal area.            |  |  |  |  |  |
|                    | Light to moderate rain at a few places with thunderstorm and lightning at      |  |  |  |  |  |
| Day 2 (12.04.2024) | one or two places is likely to occur over Tamilnadu, Puducherry & Karaikal     |  |  |  |  |  |
|                    | area.                                                                          |  |  |  |  |  |
|                    | Light to moderate rain at a few places with thunderstorm and lightning at      |  |  |  |  |  |
| Day 3 (13.04.2024) | one or two places is likely to occur over South Tamilnadu.                     |  |  |  |  |  |
| Day 3 (13.04.2024) | Light to Moderate rain with thunderstorm and lightning is likely to occur at   |  |  |  |  |  |
|                    | one or two places over North Tamilnadu, Puducherry & Karaikal area.            |  |  |  |  |  |
| Day 4 (14.04.2024) | Light to Moderate rain is likely to occur at one or two places over Tamilnadu, |  |  |  |  |  |
| Day 4 (14.04.2024) | Puducherry and Karaikal area.                                                  |  |  |  |  |  |
| Day 5 (15.04.2024) | Light to Moderate rain is likely to occur at one or two places over Tamilnadu, |  |  |  |  |  |
| Day 5 (15.04.2024) | Puducherry and Karaikal area.                                                  |  |  |  |  |  |
| Day 6 (16.04.2024) | Light to Moderate rain is likely to occur at one or two places over Tamilnadu, |  |  |  |  |  |
| Day 0 (10.04.2024) | Puducherry and Karaikal area.                                                  |  |  |  |  |  |

| Day 7 (17.04.2024) | Dry weather is very likely to prevail over Tamilnadu, Puducherry and Karaikal area. |
|--------------------|-------------------------------------------------------------------------------------|
|                    | Karaikal area.                                                                      |

| THUNDERSTORM WARNING                           |                                                                                                                                |  |  |  |  |
|------------------------------------------------|--------------------------------------------------------------------------------------------------------------------------------|--|--|--|--|
| Day 1 (11.04.2024)<br>to<br>Day 3 (13.04.2024) | Thunderstorm & lightning is likely to occur at one or two places over <b>Tamilnadu</b> , <b>Puducherry and Karaikal area</b> . |  |  |  |  |

| TEMPERATURE FORECAST |                                                                                 |  |  |  |  |  |  |  |
|----------------------|---------------------------------------------------------------------------------|--|--|--|--|--|--|--|
| Day 1 (11.04.2024)   | Maximum Temperature:                                                            |  |  |  |  |  |  |  |
| to                   | No large change in maximum temperature is likely over Tamilnadu,                |  |  |  |  |  |  |  |
| Day 5 (15.04.2024)   | Puducherry & Karaikal area during the next five days.                           |  |  |  |  |  |  |  |
|                      | Maximum temperature is likely to be 2-3°C above normal at a few pockets         |  |  |  |  |  |  |  |
|                      | over north Tamilnadu and near normal over Puducherry & Karaikal.                |  |  |  |  |  |  |  |
| Day 1 (11.04.2024)   | It is likely to be 37°C to 40°C at many pockets over the plains of the interior |  |  |  |  |  |  |  |
|                      | districts; and 33°C to 37°Cover most pockets in the coastal areas of            |  |  |  |  |  |  |  |
|                      | Tamilnadu, Puducherry & Karaikal.                                               |  |  |  |  |  |  |  |
| D 4 (11 04 2024)     | Relative Humidity: Humidity is likely to be about 30-50% in the afternoon       |  |  |  |  |  |  |  |
| Day 1 (11.04.2024)   | hours and 40-70% during the rest of the day over the plains of interior         |  |  |  |  |  |  |  |
|                      | districts; and 50-80% over the coastal areas during the next 24 hours.          |  |  |  |  |  |  |  |

| TEMPERATURE WARNING |                                                                                                                                                  |  |  |  |  |  |  |
|---------------------|--------------------------------------------------------------------------------------------------------------------------------------------------|--|--|--|--|--|--|
| Day 1 (11.04.2024)  | Due to high temperatures and humid conditions, hot and discomfort weather is likely at isolated pockets over Tamilnadu during the next 24 hours. |  |  |  |  |  |  |

| LOCAL FORECAST FOR CHENNAI CITY AND NEIGHBOURHOOD |                                                                                                                                        |  |  |  |  |  |
|---------------------------------------------------|----------------------------------------------------------------------------------------------------------------------------------------|--|--|--|--|--|
| For next 24 hours                                 | Sky condition is likely to be partly cloudy. Maximum temperature is likely to be 35°C and Minimum temperature is likely to be 26-27°C. |  |  |  |  |  |
| For next 48 hours                                 | Sky condition is likely to be partly cloudy. Maximum temperature is likely to be 35°C and Minimum temperature is likely to be 26-27°C. |  |  |  |  |  |

P. SENTHAMARAI KANNAN, SCIENTIST 'F' For Deputy Director General of Meteorology, Regional Meteorological Centre, Chennai

|                    | Temperature Degrees celsius |                        |                   | Humidity percentage    |                    | Rainfall               |                   |                       |                       |                         |               |                 |
|--------------------|-----------------------------|------------------------|-------------------|------------------------|--------------------|------------------------|-------------------|-----------------------|-----------------------|-------------------------|---------------|-----------------|
|                    | Maximum Minimum             |                        |                   | At Dan                 |                    |                        | Millimet          | ers                   | Centimeters           |                         |               |                 |
| Stations           | Past<br>24<br>Hrs           | Dep.<br>from<br>normal | Past<br>24<br>Hrs | Dep.<br>from<br>normal | 0830<br>Hrs<br>IST | Dep.<br>from<br>normal | Past<br>24<br>Hrs | Seasons<br>total from | Departure from normal | Year's<br>total<br>from | Annual normal | Weather remarks |
|                    | ۰C                          | °C                     | ۰C                | °C                     | %                  | %                      | mm                | 1-3-2024              | mm                    | 1-1-<br>2024            | cm            |                 |
| Adiramapattinam    | 37.3                        | 3.1                    | 26.1              | -0.3                   | 76                 | 0                      | 0.0               | 4.4                   | -37.9                 | 4                       | 124           |                 |
| Chennai            | 34.4                        | -0.1                   | 27.5              | 0.9                    | 66                 | -10                    | 0.0               | 0.0                   | -9.9                  | 7                       | 140           |                 |
| Chennai_AP         | 35.5                        | -0.1                   | 26.1              | 0.1                    | 67                 | -8                     | 0.0               | 0.0                   | -13.1                 | 8                       | 138           |                 |
| Coimbatore_AP      | 37.5                        | 1.1                    | 25.4              | 1.4                    | 62                 | -14                    | 0.0               | 0.0                   | -19.8                 | 2                       | 59            | z*              |
| Coonoor            | 25.0                        | 0.7                    | 14.5              | -0.5                   | 70                 | -5                     | 0.0               | 3.8                   | -126.8                | 15                      | 159           |                 |
| Cuddalore          | 34.2                        | -0.1                   | 27.0              | 1.2                    | 82                 | 6                      | 0.0               | 0.0                   | -23.6                 | 15                      | 134           |                 |
| Dharmapuri         | 38.5                        | 1.8                    | 23.0              | -0.7                   | 60                 | -8                     | 0.0               | 0.0                   | -33.1                 | 1                       | 91            |                 |
| Erode              | 39.6                        | 2.0                    | 20.5              | -2.4                   | 67                 | 3                      | 0.0               | 0.0                   |                       | 1                       |               |                 |
| Kanyakumari        | 35.0                        | 2.0                    | 28.0              | 2.0                    | 77                 | 3                      | 0.0               | 62.0                  | 14.6                  | 7                       | 75            |                 |
| KarurParamathi     | 39.5                        | 2.8                    | 23.0              | -1.9                   | 80                 | 7                      | 0.0               | 0.0                   | -22.2                 | 2                       | 59            |                 |
| Karaikal           | 33.7                        | -0.2                   | 27.1              | 0.8                    | 88                 | 11                     | 0.0               | 0.0                   | -30.2                 | 23                      | 150           |                 |
| Kodaikanal         | 21.3                        | 0.4                    | 12.1              | 0.2                    | 57                 | -9                     | 0.0               | 4.5                   | -100.4                | 9                       | 158           |                 |
| Madurai_City       | 38.2                        | 2.1                    | 25.2              | 1.0                    | 56                 | -18                    | 0.0               | 0.8                   |                       | 1                       |               |                 |
| Madurai_AP         | 38.2                        | 1.0                    | 26.5              | 0.9                    | 63                 | -6                     | 0.0               | 0.0                   | -32.2                 | 1                       | 85            |                 |
| Nagapattinam       | 34.1                        | 0.4                    | 26.2              | -0.1                   | 74                 | -4                     | 0.0               | 0.5                   | -31.5                 | 29                      | 143           |                 |
| Namakkal           | 38.5                        |                        | 19.0              |                        | NA                 |                        | 0.0               | 0.0                   |                       | 1                       |               |                 |
| Palayamkottai      | 37.7                        | 2.3                    | 27.9              | 2.6                    | 62                 | -16                    | 0.0               | 0.0                   | -61.9                 | 5                       | 73            |                 |
| Pamban             | 35.3                        | 1.1                    | 28.4              | 1.3                    | 74                 | -1                     | 0.0               | 36.6                  | 2.1                   | 11                      | 91            |                 |
| Parangipettai      | 34.1                        |                        | 25.6              |                        | 83                 |                        | 0.0               | 0.0                   | -30.9                 | 14                      | 139           |                 |
| Puducherry         | 34.3                        | 0.0                    | 26.6              | 0.6                    | 81                 | 2                      | 0.0               | 0.0                   | -25.7                 | 18                      | 134           |                 |
| Salem              | 40.1                        | 2.3                    | 24.4              | -0.7                   | 67                 | -3                     | 0.0               | 2.2                   | -22.9                 | Tr                      | 102           | z*              |
| Thanjavur          | 36.0                        |                        | 27.4              |                        | 71                 |                        | 0.0               | 0.0                   | -15.3                 | 6                       | 95            |                 |
| Thirupattur        | 41.8                        | 4.7                    | 23.4              | -0.6                   | 41                 | -28                    | 0.0               | 0.0                   | -16.5                 | Tr                      | 95            |                 |
| Tiruchirappalli_AP | 37.9                        | 0.2                    | 26.0              | -0.1                   | 67                 | -5                     | 0.0               | 0.0                   | -19.1                 | 1                       | 87            | m*              |
| Tiruthani          | 37.5                        | 0.5                    | 25.0              | 0.5                    | 69                 | -2                     | 0.0               | 0.0                   | -15.4                 | 3                       | 101           |                 |
| Tondi              | 36.1                        | 2.4                    | 26.5              | -0.5                   | 74                 | -2                     | 0.0               | 17.8                  | -31.5                 | 4                       | 88            |                 |
| Thoothukudi        | NA                          |                        | NA                |                        | NA                 |                        | NA                |                       |                       |                         | 63            |                 |
| Udagamandalam      | 27.1                        | 4.9                    | 12.2              | 1.5                    | 65                 | -5                     | 0.0               | 0.0                   | -45.7                 | 5                       | 116           |                 |
| Valparai           | 31.0                        | 2.9                    | 16.5              | -0.2                   | 92                 | 3                      | 0.0               | 35.2                  | -45.1                 | 13                      | 290           |                 |
| Vellore            | 37.6                        | -0.5                   | 25.7              | 1.1                    | 75                 | -1                     | 0.0               | 0.0                   | -19.4                 | 2                       | 103           |                 |

\*Weather at 0830 hours IST. Other remarks refer to preceding 24 hours. NA-Not avble D-Duststorm I-Lightning d-drizzle m-mist s-snow r-rain h-hail f-fog p-shower z-haze t-thunderstorm tr-rainfall not measurable. Tr-rainfall 0.01 to 0.49 cm AP-Airport plus sign omitted when departures above normal.

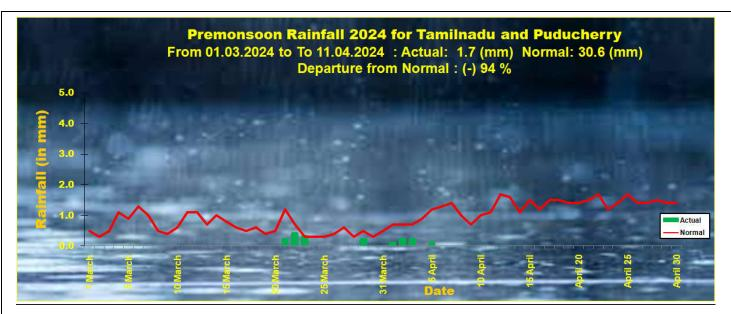
## GOVERNMENT OF INDIA, MINISTRY OF EARTH SCIENCES

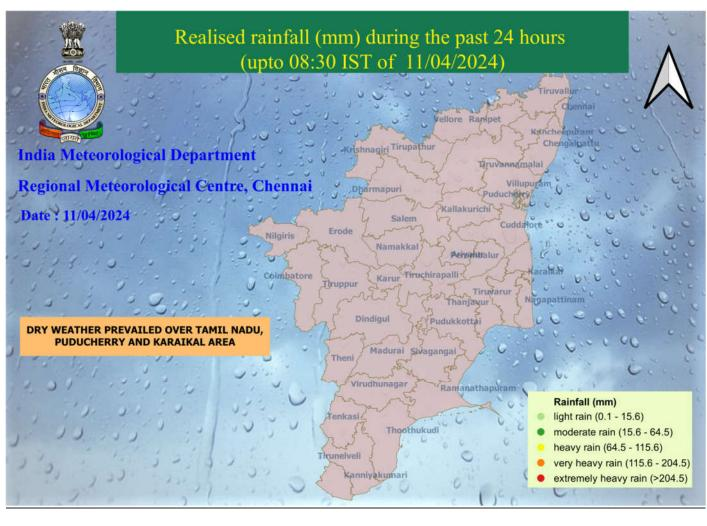
# INDIA METEOROLOGICAL DEPARTMENT

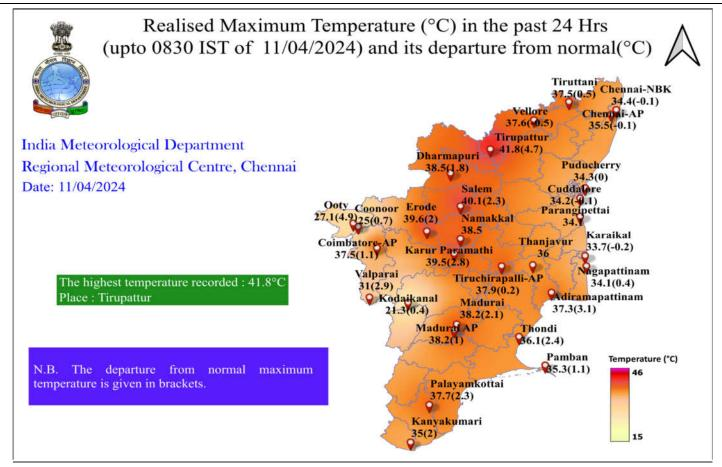
# REGIONAL METEOROLOGICAL CENTRE, CHENNAI

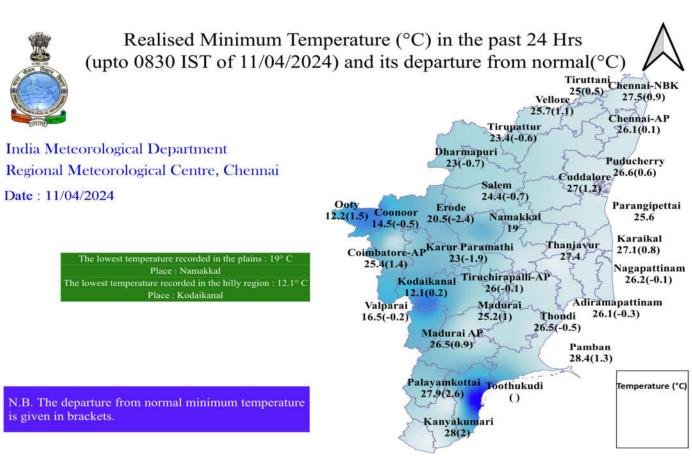
| Districtwise daily / s | easonal rainfall distribution for Tamil | Nadu & Puducherry |
|------------------------|-----------------------------------------|-------------------|
| ON RAINFALL 2024       | 11.04.2024                              | From 01.03.2024   |

|                           |                                       | easonal raintall distribution for Tamil N          |              | ladu & Puducherry |                               |              |      |
|---------------------------|---------------------------------------|----------------------------------------------------|--------------|-------------------|-------------------------------|--------------|------|
| PRE-MONSOON RAINFALL 2024 |                                       | 11.04.2024                                         |              |                   | From 01.03.2024 to 11.04.2024 |              |      |
| CODE                      | NAME                                  | ACTUAL in mm                                       | NORMAL in mm | PDN*              | ACTUAL in mm                  | NORMAL in mm | PDN* |
|                           | STATES                                |                                                    |              |                   |                               |              |      |
| 31                        | TAMIL NADU                            | 0.0                                                | 1.1          | -100              | 1.7                           | 30.6         | -94  |
|                           |                                       |                                                    |              |                   |                               |              |      |
|                           | MET. SUBDIVISIONS                     |                                                    |              |                   |                               |              |      |
| 31                        | TAMIL NADU & PUDUCHERRY               |                                                    |              |                   |                               |              |      |
| 534                       | ARIYALUR                              | 0.0                                                | 0.1          | -100              | 0.0                           | 15.8         | -100 |
| 687                       | CHENGALPATTU                          | 0.0                                                | 0.1          | -100              | 0.0                           | 10.8         | -100 |
| 461                       | CHENNAI                               | 0.0                                                | 0.1          | -100              | 0.0                           | 9.0          | -100 |
| 462                       | COIMBATORE                            | 0.0                                                | 1.4          | -100              | 3.4                           | 37.4         | -91  |
| 463                       | CUDDALORE                             | 0.0                                                | 0.3          | -100              | 0.0                           | 23.2         | -100 |
| 464                       | DHARMAPURI                            | 0.0                                                | 1.2          | -100              | 0.0                           | 26.5         | -100 |
| 465                       | DINDIGUL                              | 0.0                                                | 1.9          | -100              | 0.2                           | 42.7         | -99  |
| 466                       | ERODE                                 | 0.0                                                | 1.2          | -100              | 0.0                           | 29.9         | -100 |
| 688                       | KALLAKURICHI                          | 0.0                                                | 0.7          | -100              | 0.0                           | 14.5         | -100 |
| 467                       | KANCHEEPURAM                          | 0.0                                                | 0.0          | -100              | 0.0                           | 10.4         | -100 |
| 468                       | KANYAKUMARI                           | 0.0                                                | 3.3          | -100              | 21.4                          | 77.3         | -72  |
| 636                       | KARAIKAL                              | 0.0                                                | 0.6          | -100              | 0.0                           | 30.2         | -100 |
| 469                       | KARUR                                 | 0.0                                                | 0.3          | -100              | 0.0                           | 20.7         | -100 |
| 470                       | KRISHNAGIRI                           | 0.0                                                | 0.8          | -100              | 0.0                           | 22.7         | -100 |
| 471                       | MADURAI                               | 0.0                                                | 1.1          | -100              | 1.7                           | 36.0         | -95  |
| 695                       | MAYILADUTHURAI                        | 0.0                                                | 0.7          | -100              | 0.0                           | 28.7         | -100 |
| 472                       | NAGAPATTINAM                          | 0.0                                                | 0.8          | -100              | 17.0                          | 33.3         | -49  |
| 473                       | NAMAKKAL                              | 0.0                                                | 0.6          | -100              | 0.0                           | 22.1         | -100 |
| 474                       | NILGIRIS                              | 0.0                                                | 1.9          | -100              | 1.5                           | 57.2         | -97  |
| 475                       | PERAMBALUR                            | 0.0                                                | 0.1          | -100              | 0.0                           | 14.5         | -100 |
| 476                       | PUDUCHERRY                            | 0.0                                                | 0.0          | -100              | 0.0                           | 25.7         | -100 |
| 477                       | PUDUKKOTTAI                           | 0.0                                                | 0.7          | -100              | 3.6                           | 21.0         | -83  |
| 478                       | RAMANATHAPURAM                        | 0.0                                                | 2.3          | -100              | 6.1                           | 41.4         | -85  |
| 689                       | RANIPET                               | 0.0                                                | 0.0          | -100              | 0.0                           | 13.1         | -100 |
| 479                       | SALEM                                 | 0.0                                                | 0.8          | -100              | 0.1                           | 27.5         | -99  |
| 480                       | SIVAGANGA                             | 0.0                                                | 1.0          | -100              | 1.2                           | 34.0         | -97  |
| 690                       | TENKASI                               | 0.0                                                | 2.9          | -100              | 2.7                           | 81.0         | -97  |
| 481                       | THANJAVUR                             | 0.0                                                | 0.9          | -100              | 0.5                           | 24.4         | -98  |
| 482                       | THENI                                 | 0.0                                                | 1.5          | -100              | 3.6                           | 52.2         | -93  |
| 483                       | TIRUNELVELI                           | 0.0                                                | 2.2          | -100              | 7.1                           | 64.6         | -89  |
| 691                       | TIRUPATTUR                            | 0.0                                                | 0.5          | -100              | 0.0                           | 15.9         | -100 |
| 535                       | TIRUPPUR                              | 0.0                                                | 0.5          | -100              | 0.0                           | 21.2         | -100 |
| 484                       | TIRUVALLUR                            | 0.0                                                | 0.1          | -100              | 0.3                           | 11.4         | -97  |
| 485                       | TIRUVANNAMALAI                        | 0.0                                                | 0.1          | -100              | 0.0                           | 16.3         | -100 |
| 486                       | TIRUVARUR                             | 0.0                                                | 0.8          | -100              | 4.3                           | 27.7         | -85  |
| 488                       | тоотникиві                            | 0.0                                                | 2.9          | -100              | 6.9                           | 51.7         | -87  |
| 487                       | TRICHY                                | 0.0                                                | 0.8          | -100              | 0.0                           | 18.6         | -100 |
| 489                       | VELLORE                               | 0.0                                                | 0.2          | -100              | 0.0                           | 18.0         | -100 |
| 490                       | VILLUPURAM                            | 0.0                                                | 0.0          | -100              | 0.0                           | 11.1         | -100 |
| 491                       | VIRUDHUNAGAR                          | 0.0                                                | 2.4          | -100              | 0.2                           | 48.2         | -99  |
|                           | SUBDIVISION RAINFALL                  | 0.0                                                | 1.1          | -100              | 1.7                           | 30.6         | -94  |
| LEGEND                    | PDN* Percentage Departure from Normal |                                                    |              |                   |                               |              |      |
|                           | **                                    | Rainfall for the 24 hrs ending at 0830 hrs of date |              |                   |                               |              |      |









| <u>Legends:</u>               |                                                                                                                               |  |  |  |
|-------------------------------|-------------------------------------------------------------------------------------------------------------------------------|--|--|--|
| North Tamil Nadu              | Chennai, Kancheepuram, Chengalpattu, Tiruvallur, Cuddalore, Villupuram,                                                       |  |  |  |
| (NTN) districts               | Tirupattur, Vellore, Ranipet, Kallakurichi, Tiruvannamalai, Krishnagiri,                                                      |  |  |  |
|                               | Dharmapuri, Salem, Namakkal, Karur, Erode, Thanjavur, Tiruvarur,                                                              |  |  |  |
|                               | Mayiladuthurai, Nagapattinam, Pudukottai, Nilgiris, Coimbatore, Tiruppur,                                                     |  |  |  |
|                               | Tiruchirapalli, Ariyalur, Perambalur.                                                                                         |  |  |  |
| South Tamil Nadu              | Dindigul, Theni, Virudhunagar, Madurai, Sivagangai, Ramanathapuram,                                                           |  |  |  |
| (STN) districts               | Thoothukudi, Thenkasi, Tirunelveli, Kanyakumari.                                                                              |  |  |  |
| Interior Tamil Nadu           | Tirupattur, Vellore, Ranipet, Kallakurichi, Tiruvannamalai, Kancheepuram,                                                     |  |  |  |
| (ITN) districts               | Krishnagiri, Dharmapuri, Salem, Namakkal, Karur, Erode, Nilgiris,                                                             |  |  |  |
|                               | Coimbatore, Tiruppur, Tiruchirapalli, Ariyalur, Perambalur, Sivagangai,                                                       |  |  |  |
|                               | Virudhunagar, Theni, Dindigul, Madurai, Thenkasi.                                                                             |  |  |  |
| North interior Tamil          | Tirupattur, Vellore, Ranipet, Kallakurichi, Tiruvannamalai, Kancheepuram,                                                     |  |  |  |
| Nadu (NITN) districts         | Krishnagiri, Dharmapuri, Salem, Namakkal, Karur, Erode, Nilgiris,                                                             |  |  |  |
|                               | Coimbatore, Tiruppur, Tiruchirapalli, Ariyalur and Perambalur.                                                                |  |  |  |
| South interior Tamil          | Sivagangai, Virudhunagar, Theni, Dindigul, Madurai, Thenkasi.                                                                 |  |  |  |
| Nadu (SITN) districts         |                                                                                                                               |  |  |  |
| Coastal Tamil Nadu            | Tiruvallur, Chennai, Chengalpattu, Villupuram, Cuddalore, Thanjavur,                                                          |  |  |  |
| (CTN) districts               | Tiruvarur, Mayiladuthurai, Nagapattinam, Pudukottai, Ramanathapuram,                                                          |  |  |  |
|                               | Thoothukudi, Tirunelveli, Kanyakumari.                                                                                        |  |  |  |
| North Coastal Tamil           | Tiruvallur, Chennai, Chengalpattu, Villupuram, Cuddalore, Thanjavur,                                                          |  |  |  |
| Nadu (NCTN)                   | Tiruvarur, Mayiladuthurai, Nagapattinam, Pudukottai.                                                                          |  |  |  |
| districts                     |                                                                                                                               |  |  |  |
| South Coastal Tamil           | Ramanathapuram, Thoothukudi, Tirunelveli, Kanyakumari.                                                                        |  |  |  |
| Nadu (SCTN) districts         |                                                                                                                               |  |  |  |
| Delta Districts               | Thanjavur, Tiruvarur, Nagapattinam, Mayiladuthurai, Pudukottai and Karaikal area.                                             |  |  |  |
| Delta and Adjoining districts | Thanjavur, Tiruvarur, Nagapattinam, Mayiladuthurai, Pudukottai, Karaikal and Tiruchirapalli, Perambalur, Ariyalur, Cuddalore. |  |  |  |
| WISHINGS                      | and Thuchhapani, Teranibatur, Arryaiur, Cuddaiore.                                                                            |  |  |  |
| Western Ghat districts        | Nilgiris, Coimbatore, Tiruppur, Theni, Dindigul, Thenkasi, Virudhunagar                                                       |  |  |  |
| PDC                           | Puducherry and Karaikal                                                                                                       |  |  |  |

For more details visit www.mausam.imd.gov.in/chennai